Hoshizaki reserves the right to change specifications without notice.

Item # **DCM-270BA** Project: Oty: *AutoCad available on KCL SANITARY CUBELET ICE MACHINE/DISPENSI

DCM-270BAH 1/13 Item # 13116

DIMENSIONS WxDxH

DCM-270BAH 16^{9/16} x 24^{1/8} x 31^{11/16}* with 4" legs

> **SD-270** $16^{1/2} \times 24 \times 35^{3/16}$



DCM-270





SD-270 door is reversible

DCM-270BAH

- CleanCycle 12[®] Every 12 hours, unit performs 15 minute purge to rid itself of impurities
- Durable stainless steel exterior
- Up to 282 lbs. of ice production per 24 hours
- Easy to chew, cubelet ice

DCM-270BAH Air-Cooled Shown on an optional

SD-270 Stand

• Self contained design reducing opportunities for cross contamination

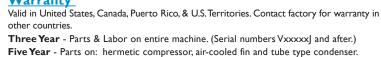
Protected by H-GUARD Plus Antimicrobial Agent H-GUARD

- Dispenses ice and water
- Removable air filter
- Stainless steel internal auger
- R-404A Refrigerant

CUBELET DIMENSIONS



<u>Warranty</u>





(lean(yde))



NSF

DCM-270BAH SANITARY CUBELET ICE MACHINE/DISPENSER

DIMENSIONS WxDxH DCM-270BAH 16^{9/16} x 24^{1/8} x 31 11/16* *with 4" legs

SD-270 16^{1/2} x 24 x 35^{3/16}

Air-cooled

Optional stand with locking door

AIR-COOLED

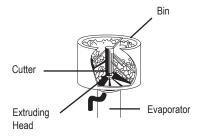
Water Temp° F.		50°	70°	90°
Air Temp° F.	70°	282	271	259
	80°	248	238	228
	90°	219	215	201

UTILITY CONSUMPTION


Model Number	KWH per 100 LBS.			GAL per 100 LBS.		
	90/70	70/50	90/70	70/50		
DCM-270BAH	7.6	5.5	12.0	12.0		
SPECIFICATIONS						
Model Number	Condense	r Amperage		Shipping Weight		

Model Nulliber	Condenser	Amperage	Weight
DCM-270BAH	Air-Cooled	8.5	165 lbs.
SD-270	N/A	N/A	95 lbs.

Flaked ice compacted into cubelets by extruding head cutter and stored in an insulated bin with continuous agitation during dispensing and direct dispensing auger



• Circuit breaker or fuse protects gear motor from overload. · Gear motor runs one minute after termination of ice making to clear all ice from evaporator.

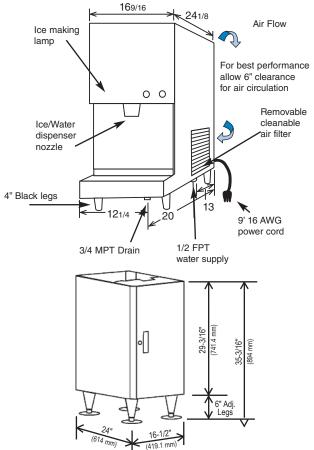


(VL)

US LISTED © HOSHIZAKI AMERICA, INC. 618 Hwy. 74 S., Peachtree City, GA 30269

(NSE)_c(

9 lb. Capacity Built-in Bin 2711/16 0 Ο 3111/16 81/2 4" Legs DCM-270



SD-270

SERVICE

- Panels easily removed and all components accessible for service.
- Removable/cleanable air filter.



OPERATING LIMITS			
• Ambient Temp Range			
A Maton Tomp Banga			

- Water Temp Range • Water Pressure
- Voltage Range
- 45 100°F 45 - 90°F 10 - 113psig
- 104 127V
- TEL 1-800-438-6087